

Contents

Recording A Care Plan	1
Recording New Problem/Need	1
Recording an Intervention	2
Editing a Problem or Intervention	2
Changing a Problem Order	3
Closing a Care Plan Intervention	3
Closing a Care Plan Problem	4
Displaying a Closed Care Plan	4
Re-Opening a Closed Care Plan	4

Recording A Care Plan

- Click Menu
- Click Quick Menu
- Click Clients View

The Client Search screen will display.

Search for your Client

Clinical Portal - Clients View displays.

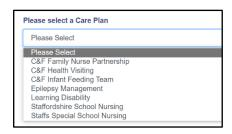
- Locate Navigation Pane
- Click CR Care Plan
- Click <u>Care Planning</u>

Care Planning screen displays.

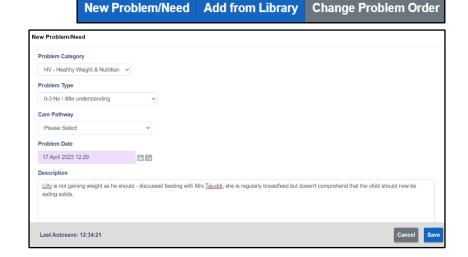
Select your service

Recording New Problem/Need

- Click New Problem/Need
- Select Problem Category
- Select Problem Type
- Select Care Pathway (if required)
- Enter Problem Date
- Enter Description
- Click Save











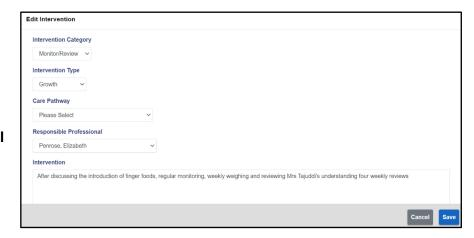
The Problem/Need displays



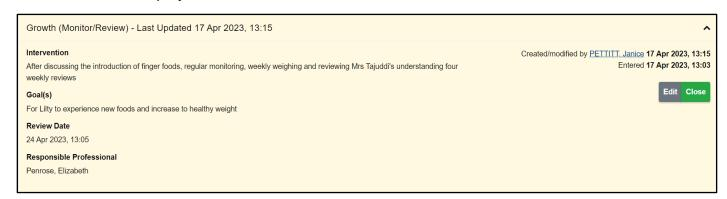
Recording an Intervention

Once the Problem is recorded, the Intervention(s) should be added

- Click New Intervention
- Select Intervention Category
- Select Intervention Type
- Select Care Pathway (if required)
- Select Responsible Professional
- Enter Intervention details
- Click Save



The Intervention displays



Editing a Problem or Intervention

• Click Edit

Make any changes you require

- Click Save
- Click <u>Edit History</u>

You can see both versions, before and after edits

HV - Healthy Weight & Nutrit

Lilty is not gaining weight as he should - di

Edit History





If there are several Care Plans open in a patient's record, then you can change the order according to your preference

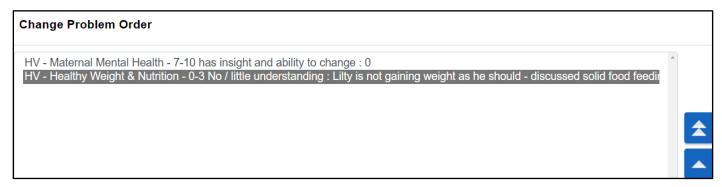
Changing a Problem Order

• Click Change Problem Order

Change Problem Order

Change Problem Order screen displays

• Click **Problem** you wish to move up



Click

This will move the Problem up step by step

Click 🚖

If you wish to move directly to the top of the Problem Order

Click Save

Closing a Care Plan Intervention

Locate the Care Plan Intervention

- Click Close
- Click Outcome



Cancel

New Intervention

- **Enter Close Intervention** Comment
- Click Close Intervention

The Intervention is no longer shown



Outcome

Intervention completed successfully

Lilty is now a healthy weight and enjoying finger foods

Close Intervention Comment

Close Intervention

Close



Close

Closing a Care Plan Problem

Locate Care Plan Problem

- Click Close
- Click Outcome
- Enter Close Problem/Need Comment
- Click Close Problem/Need

The Problem is no longer shown



Edit

New Intervention

Displaying a Closed Care Plan

Once a Care Plan has been closed it is possible to still view it, or re-open it

Click Show Closed



The Closed Care Plan will display with a red border



Re-Opening a Closed Care Plan

Click Re-Open

Information prompt displays

Click Yes



The re-opened care plan will now be active and display again.

